

DS-1618ZJ

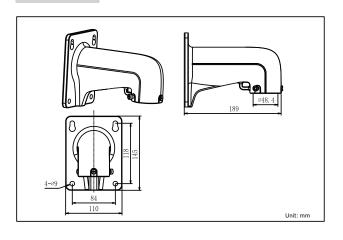
Short Arm Wall Mount Bracket



Features:

- Aluminum alloy material with surface spray treatment
- Exquisite and small design
- Design of safety rope for more convenient installation

Dimension:



Order Model:

DS-1618ZJ

Parameter:

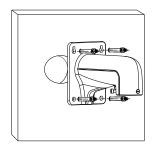
| Model | DS-1618ZJ |
|-------------------------|------------------------------|
| Parameter | Short Arm Wall Mount Bracket |
| Appearance | Hikvision White |
| Range of Application | For speed dome wall mount |
| Material | Aluminum Alloy |
| Dimension | 110×145×189mm |
| Weight | 550g |

Notice:

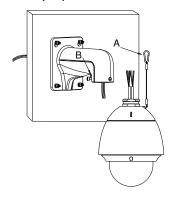
- The bracket should be installed on plat wall
- Load capacity of pole should be more than 3 times the weight of camera and bracket
- Load capacity of clamp is 30KG

Installation Step:

① Choose appropriate wall for bracket installation

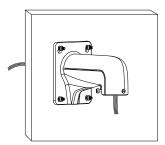


③ Tie the safety rope to hook and thread the cable

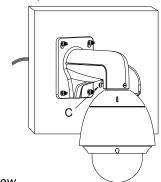


A: Safety rope B: Hook

2 Thread the cable



④ Install the speed dome and screw up the set screw; installation complete



C: Set screw

Note: The actual bracket may vary from the picture above.